

TEA BROKERS EAST AFRICA LIMITED

Telephone: +254 41 2221953 / 4 Fax: +254 41 231 4480 Mobile: +254 735 221953 / 729 403507

E-mail: mail@tbeal.co.ke

www.tbeal.net

Tea Trade Centre Nyerere Avenue PO Box 87296 - 80100



Tea Market Report: Sale 38 of 20th - 21st September, 2021

There was good demand for the 123,777 packages (8.10m/kgs) on offer at irregular levels following quality and 20.22% remained unsold.

Leaf Grades

Offerings: 61,961 packages (4.04m/kgs) with 22.66% remaining unsold.

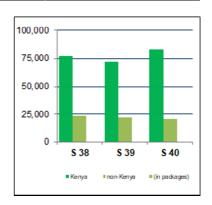
Best BP1s on offer eased by up to USC20 but a few lines were steady to USC4 dearer following quality while Brighter varieties met strong enquiry at firm levels and a few improved invoices advanced substantially by up to USC70. Medium types held firm to USC10 above last week's rates but some invoices were neglected with Lower Medium categories irregular and improved lines gained USC4 - USC43 while others were discounted by USC5 -USC22 where sold. Plainer sorts lost USC3 - USC18 and some teas remained without bids but a few lines were up to USC4 dearer with

Current and Future Fresh Auction Offerings

| | Sale | 38 | Sale | 38 | Sale | 39 | Sale | 40 |
|------------|-----------|---------|-----------|--------|-----------|--------|---------|--------|
| | 20 - 21 S | Sept'21 | 21 - 23 S | ept'20 | 27 - 28 S | ept'21 | 4 - 5 O | ct'21 |
| Country | MG | SG | MG | SG | MG | SG | MG | SG |
| Kenya | 66,440 | 10,580 | 82,340 | 8,380 | 62,700 | 9,320 | 72,100 | 10,900 |
| Uganda | 9,820 | 7,140 | 14,320 | 6,519 | 9,240 | 6,180 | 8,760 | 5,701 |
| Tanzania | 680 | 540 | 520 | 660 | 920 | 800 | 480 | 520 |
| Rwanda | 3,240 | 640 | 6,160 | 1,000 | 3,320 | 620 | 3,760 | 660 |
| Burundi | 1,400 | 280 | 2,000 | 340 | 640 | 160 | 680 | 160 |
| Zambia | 0 | 0 | 0 | 0 | 0 | 0 | 0 | 0 |
| Malawi | 0 | 0 | 0 | 0 | 0 | 0 | 0 | 0 |
| Madagascar | 0 | 0 | 0 | 0 | 0 | 0 | 0 | 0 |
| Zimbabwe | 0 | 0 | 0 | 0 | 0 | 0 | 0 | 0 |
| D R Congo | 0 | 0 | 0 | 0 | 0 | 0 | 0 | 0 |
| Mozambique | 0 | 0 | 0 | 0 | 0 | 0 | 0 | 0 |
| Ethiopia | 0 | 0 | 0 | 0 | 0 | 0 | 0 | 0 |
| Reprints | 20,781 | 2,236 | 16,280 | 2,558 | 29,839 | 2,140 | 21,440 | 1,938 |
| Total | 81,580 | 19,180 | 105,340 | 16,899 | 76,820 | 17,080 | 85,780 | 17,941 |
| Iotai | 100, | 760 | 122, | 239 | 93,9 | 00 | 103, | 721 |

quality.

The Best **PF1s** in the market held firm to USC18 dearer but a few lines shed up to USC10 following quality while Brighter types appreciated by up to USC16 with Medium varieties steady to USC11 dearer. Lower Medium categories were irregular varying between USC3 - USC28 above previous levels to easier by USC2 - USC35 and



CTC Quotations and Highest Prices (USC)

| | | BP1 | | | PF1 | |
|--------------|-----|-----|-----|-----|-----|-----|
| Best | 264 | - | 630 | 296 | - | 364 |
| Good | 249 | - | 360 | 310 | - | 338 |
| Good Medium | 249 | - | 290 | 274 | - | 329 |
| Medium | 260 | - | 280 | 250 | - | 272 |
| Lower Medium | 119 | - | 223 | 124 | - | 226 |
| Plainer | 105 | - | 156 | 105 | - | 197 |

some lines remained without bids while Plainer types ranged between firm to USC9 dearer to easier by USC2 - USC21 and some teas were neglected.

Cont...../Page 2

continued ..

DUST Grades

Offerings: 40,400 packages (2.99m/kgs). 20.74% were unsold.

The Best PDUSTs on offer held firm to USC24 above last week's levels with Brighter categories a strong feature and advanced by USC2 - USC74 while Mediums were well-competed for gaining USC2 - USC32 closely following quality. Lower Medium varieties met an irregular interest with improved lines appreciating by USC3 - USC8 following quality but others eased by USC2 - USC15 and some invoices remained unsold. Plainer descriptions ranged between steady to USC8 dearer to easier by USC5 - USC30 with some lines remaining without bids.

Best DUST1s in the market saw useful enquiry at USC8 - USC14 dearer with quality and Brighter categories appreciated by USC12

Lower Medium Plainer

- USC22 closely following quality. DUSTs were easier. BMFs were Medium types met an irregular in- well absorbed. terest varying between firm to USC14 above previous week's rates to easier by up to USC61 while Lower Medium categories were discounted by USC2 -USC15 and some invoices were unsold although a few improved lines held value. Plainer sorts were about steady to USC17 below last prices and some teas were neglected.

Secondary Grades

21,416 Offerings: packages (1.07m/kgs) and 12.16% remained unsold.

In the Secondary Catalogues, Best BPs gained while others were steady with PFs firm. Clean well sorted coloury Fannings were firm with similar DUSTs discounted. Other Fannings held value while

Markets

Pakistan Packers lent more and strong support with increased activity from Yemen, other Middle Eastern countries and UK while Egyptian Packers and Sudan showed useful interest. Russia and Bazaar were active but the latter were selective; Kazakhstan and other CIS states were selective. Afghanistan and Iran were subdued. There was less interest from Local Packers on account of price. Somalia were active at the lower end of the market.

CTC Quotations and Highest Prices (USC) PD D1 **Best** 322 348 312 328 330 344 290 322 Good Good Medium 310 340 235 320 Medium 258 274 235 264

256

172

092

088

Secondary Quotations (USC) BP/BP2 PF/PF2 FNGS1/FNGS **DUST / DUST2 BMF** Best/Good 172 - 264 210 227 117 _ 202 107 228 _ 138 224 121 148 Good Medium / Medium 105 151 095 163 082 154 076 128 070 -078 Lower Medium 091 097 132 182 088 138 076 118 066 086 **Plainer**

090

082

220

170

| TBEA's Momba | BEA's Mombasa Tea Market Report: Sale 38 of 20th - 21st September, 2021 | | | | | | | | | | | | |
|--------------------------|---|-------------------|------------|------------|------------------|------------|------------|-------------|------|--------------|----------------------------|---------|--|
| | | Aver | age A | uction H | lammer Qı | uantiti | es and Pri | ces by Cour | ntry | | | | |
| Country of Origin | | Main | | | Secondary | | | Total | | | rresponding Sa ast Year | ale for | |
| | Pkgs | Kgs | USC | Pkgs | Kgs | USC | Pkgs | Kgs | USC | Pkgs | Kgs | USC | |
| Kenya | 63,180 | 4,417,114 | 235 | 9,971 | 481,303 | 116 | 73,151 | 4,898,417 | 223 | 84,720 | 5,738,674 | 198 | |
| Uganda | 8,721 | 548,094 | 121 | 6,540 | 314,036 | 98 | 15,261 | 862,130 | 113 | 20,279 | 1,173,546 | 128 | |
| Tanzania | 480 | 29,760 | 105 329 | 340 620 | 16,336 39,928 | 100 191 | 820 | 46,096 | 103 | 1,080 | 57,870 | 124 | |
| Rwanda | 3,240 | 225,484 73,164 | 308 | 5,874 | 400,142 | 249 | | | | | | | |
| Burundi | 1,160 | 210 | 2,280 | 140,936 | 202 | | | | | | | | |
| Zambia | | | | | | | | | | | - | - | |
| Malawi | - | - | - | - | - | - | - | - | - | - | - | - | |
| Mozambique Madagascar | - | - | - | - | - | - | - | - | | - | - | - | |
| Zimbabwe | - | - | - | - | - | - | - | - | - | - | | - | |
| D R Congo | - | - | - | - | - | _ | - | - | | - | - | - | |
| Ethiopia | _ | _ | _ | _ | - | _ | _ | _ | | 40 | 1.972 | 85 | |
| | | | | | | | | | | | | | |
| Total | 76,781 | 5,293,616 | 226 | 17,751 | 865,527 | 113 | 94,532 | 6,159,143 | 210 | 114,273 | 7,513,140 | 189 | |
| | | | | | | | | | | 1 | | | |
| Sale Number | | | Pre | vious Sale | 's Quantities | and Pri | ces | | | Total for Co | rresponding Sa | ale for | |
| Sale Number | | Main | | | Secondary | | | Total | | L | ast Year | | |
| Sale 37/21 | 72,600 | 5,023,415 | 219 | 17,279 | 854,767 | 114 | 89,879 | 5,878,182 | 204 | 105,700 | 6,951,917 | 197 | |
| Sale 36/21 | 69,940 | 4,766,898 | 215 | 19,020 | 953,026 | 110 | 88,960 | 5,719,925 | 198 | 105,680 | 6,885,252 | 199 | |
| Sale 35/21 | 78,024 | 5,346,718 | 216 | 18,480 | 903,663 | 108 | 96,504 | 6,250,381 | 201 | 106,920 | 6,949,441 | 198 | |
| Sale 34/21 | 70,195 | 4,803,817 | 222 | 17,700 | 875,136 | 108 | 87,895 | 5,678,953 | 204 | 100,161 | 6,631,499 | 204 | |
| Sale 33/21 | 69,560 | 4,722,996 | 218 | 21,980 | 1,088,455 | 106 | 91,540 | 5,811,451 | 197 | 109,180 | 7,235,036 | 195 | |
| Sale 32/21 | 83,827 | 5,686,896 | 212 | 21,640 | 1,080,743 | 102 | 105,467 | 6,767,638 | 195 | 121,755 | 8,072,634 | 188 | |
| | Average Auction Hammer Prices by Grade and Country | | | | | | | | | | | | |

| Country of | | | Curr | ent S | ale's P | rices | per G | rade | | | | Corre | spon | ding P | rices | per Gr | ade fo | or Las | t Year | |
|-------------|-----|-----|-------|--------|---------|--------|-------|-------|-----|-----|-----|-------|-------|--------|-------|--------|--------|--------|--------|-----|
| Origin | BP1 | PF1 | PD | D1 | BP/2 | PF/2 | D/2 | F/1 | BMF | Αv | BP1 | PF1 | PD | D1 | BP/2 | PF/2 | D/2 | F/1 | BMF | Av |
| Kenya | 214 | 248 | 224 | 238 | 126 | 144 | 101 | 132 | 74 | 223 | 218 | 194 | 209 | 211 | 174 | 126 | 103 | 109 | 66 | 198 |
| Uganda | 127 | 131 | 114 | 111 | 105 | 112 | 98 | 105 | 73 | 113 | 142 | 131 | 144 | 147 | 154 | 116 | 105 | 91 | 65 | 128 |
| Tanzania | 122 | 117 | 101 | 94 | 103 | 111 | 83 | 100 | 76 | 103 | 135 | 141 | 142 | 142 | 148 | 124 | 91 | 104 | 76 | 124 |
| Rw anda | 454 | 295 | 300 | 261 | 210 | 221 | 162 | 152 | - | 308 | 323 | 243 | 249 | 231 | 232 | 178 | 165 | 150 | 67 | 249 |
| Burundi | 232 | 225 | 211 | - | - | - | 120 | 143 | - | 210 | 219 | 219 | 190 | 161 | - | - | 118 | 132 | - | 202 |
| Zambia | - | - | - | - | - | - | - | - | - | - | - | - | - | - | - | - | - | - | - | - |
| Malaw i | - | - | - | - | - | - | - | - | - | - | - | - | - | - | - | - | - | - | - | - |
| Mozambique | - | - | - | - | - | - | - | - | - | - | - | - | - | - | - | - | - | - | - | - |
| Madagascar | - | - | - | - | - | - | - | - | - | - | - | - | - | - | - | - | - | - | - | - |
| Zimbabw e | - | - | - | - | - | - | - | - | - | - | - | - | - | - | - | - | - | - | - | - |
| D R Congo | - | - | - | - | - | - | - | - | - | - | - | - | - | - | - | - | - | - | - | - |
| Ethiopia | - | - | - | - | - | - | - | - | - | - | - | - | - | - | - | - | 85 | - | - | 85 |
| | 216 | 242 | 213 | 214 | 138 | 130 | 104 | 123 | 74 | 210 | 215 | 191 | 201 | 201 | 188 | 124 | 109 | 105 | 66 | 189 |
| | | | | | | | | | | | | | | | | | | | | |
| Sale Number | | | Previ | ious S | ale's F | Prices | per 0 | Grade | | | Co | rresp | ondin | g Pric | es pe | r Grad | e for | Previo | ous Ye | ar |
| Sale Number | BP1 | PF1 | PD | D1 | BP/2 | PF/2 | D/2 | F/1 | BMF | Αv | BP1 | PF1 | PD | D1 | BP/2 | PF/2 | D/2 | F/1 | BMF | Av |
| Sale 37/21 | 235 | 231 | 202 | 211 | 143 | 123 | 107 | 124 | 73 | 204 | 228 | 203 | 203 | 198 | 186 | 124 | 111 | 109 | 67 | 197 |
| Sale 36/21 | 216 | 227 | 203 | 198 | 140 | 126 | 104 | 118 | 72 | 198 | 247 | 211 | 204 | 203 | 165 | 126 | 113 | 105 | 65 | 199 |
| Sale 35/21 | 224 | 233 | 199 | 198 | 123 | 124 | 112 | 114 | 73 | 201 | 247 | 212 | 202 | 203 | 176 | 130 | 118 | 118 | 64 | 198 |
| Sale 34/21 | 232 | 228 | 214 | 209 | 135 | 125 | 101 | 116 | 68 | 204 | 264 | 215 | 205 | 212 | 187 | 131 | 119 | 113 | 63 | 204 |
| Sale 33/21 | 238 | 217 | 211 | 208 | 131 | 117 | 105 | 115 | 65 | 197 | 251 | 205 | 190 | 208 | 206 | 128 | 113 | 113 | 71 | 195 |
| Sale 32/21 | 223 | 221 | 198 | 193 | 132 | 119 | 100 | 107 | 66 | 195 | 223 | 194 | 189 | 204 | 186 | 126 | 116 | 104 | 75 | 188 |

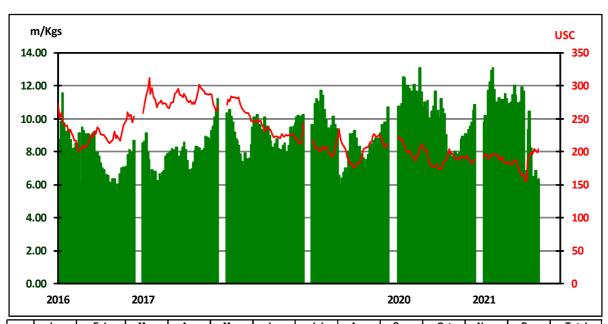
Average Auction Prices and Quantities by Country

| | Previous S | ale | Year To Date 2 | 2021 |
|------------|------------|-----|----------------|------|
| | Sale 37/2 | 21 | | |
| Country | Kgs | USC | Kgs | USC |
| Kenya | 4,910,348 | 217 | 298,657,910 | 195 |
| Uganda | 969,628 | 114 | 51,951,750 | 116 |
| Tanzania | 52,860 | 108 | 3,668,850 | 100 |
| Rwanda | 310,528 | 313 | 18,695,502 | 260 |
| Burundi | 67,750 | 201 | 4,835,101 | 197 |
| Zambia | - | - | - | - |
| Malawi | - | - | - | - |
| Mozambique | - | - | - | - |
| Madagascar | - | - | 98,943 | 101 |
| Zimbabwe | - | - | - | - |
| D R Congo | - | - | - | - |
| Ethiopia | - | - | 131,806 | 136 |
| Total | 6,311,114 | 204 | 378,039,862 | 187 |

| Last Yea | ar | Year To Date 2 | 020 |
|-----------|-----|----------------|-----|
| Sale 37/2 | 20 | | |
| Kgs | USC | Kgs | USC |
| 5,826,978 | 203 | 313,451,428 | 202 |
| 1,278,674 | 129 | 48,791,930 | 120 |
| 18,824 | 125 | 4,552,428 | 113 |
| 422,868 | 265 | 17,027,866 | 280 |
| 149,618 | 211 | 6,097,510 | 218 |
| - | - | - | - |
| - | - | - | - |
| - | - | 236,233 | 79 |
| - | - | - | - |
| - | - | - | - |
| - | - | - | - |
| - | - | 698,466 | 115 |
| 7,696,962 | 195 | 390,855,861 | 194 |

| Variance Ye | ar |
|-------------|-----|
| To Date | |
| Kgs | USC |
| -14,793,518 | -7 |
| 3,159,820 | -4 |
| -883,578 | -13 |
| 1,667,636 | -20 |
| -1,262,409 | -21 |
| 0 | 0 |
| 0 | 0 |
| -236,233 | -79 |
| 98,943 | 101 |
| 0 | 0 |
| 0 | 0 |
| -566,660 | 21 |
| -12,815,999 | -7 |

Mombasa Weekly Average Auction Quantities and Prices 2016—2021



| | Ja | ın | Fe | b | M: | ar | A | pr | M | ay | Jι | ın | Jı | ul | Αι | ıg | Se | p | 0 | ct | No | ٧ | De | e C | Tot | al |
|------|------|-----|------|-----|------|-----|------|-----|------|-----|------|-----|------|-----|------|-----|------|-----|------|-----|------|-----|------|-----|-------|-----|
| | Kgs | USC | Kgs | USC |
| 2021 | 40.8 | 194 | 49.9 | 195 | 55.7 | 192 | 44.7 | 183 | 45.4 | 184 | 56.2 | 174 | 34.4 | 168 | 38.4 | 201 | 12.5 | 202 | | | | | | | 378.0 | 187 |
| 2020 | 44.4 | 217 | 47.4 | 203 | 56.5 | 192 | 46.9 | 205 | 42.5 | 189 | 53.0 | 181 | 42.3 | 176 | 34.6 | 192 | 39.1 | 194 | 33.3 | 192 | 36.1 | 190 | 40.6 | 187 | 516.8 | 193 |
| 2019 | 52.2 | 209 | 44.1 | 203 | 37.8 | 202 | 47.9 | 206 | 25.6 | 218 | 30.7 | 190 | 44.0 | 179 | 31.3 | 192 | 30.6 | 208 | 42.5 | 222 | 37.0 | 219 | 30.2 | 210 | 454.0 | 204 |
| 2018 | 50.7 | 278 | 35.0 | 282 | 30.3 | 265 | 40.6 | 252 | 39.9 | 246 | 38.0 | 239 | 44.9 | 233 | 33.6 | 223 | 32.9 | 223 | 42.9 | 225 | 39.5 | 219 | 30.1 | 213 | 458.4 | 243 |
| 2017 | 41.7 | 284 | 26.5 | 286 | 25.6 | 273 | 29.2 | 272 | 39.9 | 275 | 31.5 | 289 | 32.4 | 283 | 27.8 | 275 | 32.9 | 286 | 41.9 | 291 | 36.3 | 283 | 31.9 | 266 | 397.6 | 281 |
| 2016 | 38.4 | 256 | 37.4 | 238 | 41.8 | 224 | 36.1 | 204 | 45.4 | 212 | 35.3 | 227 | 29.9 | 231 | 32.8 | 219 | 24.5 | 222 | 25.2 | 222 | 37.2 | 250 | 24.0 | 251 | 407.9 | 229 |



During the week the Kenya Shilling traded between KES 109.85-110.20 and reached 110.20 at its lowest end week. Expectations are that the Kenya Shilling against US Dollar will trade at the level of 109.50 - 110.50 in the coming week.

(These figures are given as a guide and readers are advised not to use them as a basis for business transactions)

Auction Quantities

| | This W | /eek | Year To D | Date 2021 | ΙГ | Year To I | Date 2020 | Variand | e Year |
|------------|----------|-----------|-----------|-------------|----|-----------|-------------|----------|-------------|
| Country | Sale 3 | 8/21 | | | | | | То Г | Date |
| Offerings | Packages | Kgs | Packages | Kgs | | Packages | Kgs | Packages | Kgs |
| Kenya | 77,020 | 5,178,412 | 4,587,276 | 310,102,405 | lΓ | 4,762,737 | 322,260,968 | -175,461 | -12,158,563 |
| Uganda | 16,960 | 961,780 | 919,541 | 53,168,930 | | 862,063 | 49,823,409 | 57,478 | 3,345,521 |
| Tanzania | 1,220 | 67,308 | 75,619 | 4,147,340 | П | 91,949 | 4,891,804 | -16,330 | -744,464 |
| Rwanda | 3,880 | 266,306 | 271,900 | 18,623,962 | | 258,468 | 17,681,113 | 13,432 | 942,849 |
| Burundi | 1,680 | 101,745 | 78,860 | 4,903,180 | П | 97,257 | 6,170,553 | -18,397 | -1,267,373 |
| Zambia | 0 | 0 | 960 | 56,740 | Ш | 0 | 0 | 960 | 56,740 |
| Malawi | 0 | 0 | 0 | 0 | П | 0 | 0 | 0 | 0 |
| Mozambique | 0 | 0 | 0 | 0 | | 0 | 0 | 0 | 0 |
| Madagascar | 0 | 0 | 2,020 | 99,835 | П | 0 | 0 | 2,020 | 99,835 |
| Zimbabwe | 0 | 0 | 0 | 0 | | 0 | 0 | 0 | 0 |
| D R Congo | 0 | 0 | 0 | 0 | П | 4,462 | 240,523 | -4,462 | -240,523 |
| Ethiopia | 0 | 0 | 1,900 | 106,726 | | 13,440 | 672,108 | -11,540 | -565,382 |
| Total | 100,760 | 6,575,551 | 5,938,076 | 391,209,118 | lΓ | 6,090,376 | 401,740,478 | -152,300 | -10,531,360 |

Sellers' Main Grade Quantities (in Packages)

| Origin | | BP 1 | | | PF1 | | | PD | | | D1 | | | Total | |
|-----------------|------|-------|-------|-------|-------|-------|-------|-------|-------|------|------|------|-------|-------|-------|
| | S 38 | S 39 | S 40 | S 38 | S 39 | S 40 | S 38 | S 39 | S 40 | S 38 | S 39 | S 40 | S 38 | S 39 | S 40 |
| KTDA | 7800 | 12840 | 12800 | 22640 | 20520 | 20680 | 9600 | 7880 | 9240 | 4120 | 6280 | 5280 | 44160 | 47520 | 48000 |
| Unilever Tea | 1280 | 840 | 1320 | 1440 | 1600 | 980 | 620 | 840 | 1360 | 200 | 280 | 200 | 3540 | 3560 | 3860 |
| James Finlay | 680 | 680 | 840 | 960 | 720 | 600 | 1640 | 1520 | 1400 | 0 | 0 | 0 | 3280 | 2920 | 2840 |
| Eastern Produce | 1800 | 1520 | 1720 | 3800 | 4400 | 3,420 | 3020 | 3200 | 4100 | 760 | 760 | 800 | 9380 | 9880 | 10040 |
| Others (K) | 4040 | 4900 | 4,660 | 9180 | 8340 | 8,920 | 13625 | 11980 | 11880 | 2440 | 2460 | 2180 | 29285 | 27680 | 27640 |
| Uganda | 1760 | 2160 | 2040 | 2400 | 2760 | 2,280 | 2500 | 2920 | 3078 | 1300 | 1180 | 1180 | 7960 | 9020 | 8578 |
| Tanzania | 400 | 280 | 200 | 400 | 240 | 240 | 240 | 240 | 160 | 280 | 120 | 120 | 1320 | 880 | 720 |
| Rwanda | 1400 | 1160 | 1560 | 1840 | 1560 | 1440 | 560 | 680 | 880 | 280 | 440 | 280 | 4080 | 3840 | 4160 |
| Burundi | 1160 | 1080 | 1600 | 960 | 1200 | 1040 | 360 | 360 | 480 | 320 | 360 | 440 | 2800 | 3000 | 3560 |
| DR Congo | 0 | 0 | 0 | 0 | 0 | 0 | 0 | 0 | 0 | 0 | 0 | 0 | 0 | 0 | 0 |
| Malawi | 0 | 0 | 0 | 0 | 0 | 0 | 0 | 0 | 0 | 0 | 0 | 0 | 0 | 0 | 0 |
| Zimbabwe | 0 | 0 | 0 | 0 | 0 | 0 | 0 | 0 | 0 | 0 | 0 | 0 | 0 | 0 | 0 |
| Madagascar | 0 | 0 | 0 | 0 | 0 | 0 | 0 | 0 | 0 | 0 | 0 | 0 | 0 | 0 | 0 |
| Mozambique | 0 | 0 | 0 | 0 | 0 | 0 | 0 | 0 | 0 | 0 | 0 | 0 | 0 | 0 | 0 |
| Zambia | 0 | 0 | 0 | 0 | 0 | 0 | 0 | 0 | 0 | 0 | 0 | 0 | 0 | 0 | 0 |
| Ethiopia | 0 | 0 | 0 | 0 | 0 | 0 | 0 | 0 | 0 | 0 | 0 | 0 | 0 | 0 | 0 |

Total 20320 25460 26740 43620 41340 39600 32165 29620 32578 9700 11880 10480 105805 108300 109398

| | Buyer Pı | ırchase | es of Tea | as Offer | ed by G | rade (i | n Pack | ages) | | | | |
|----------|-------------------------------------|--------------|------------|----------|---------|---------|--------|-------|-------|-------|--------|-----------|
| | BUYER | % | Total | BP1 | PF1 | PD | D1 | BP2 | PF2 | D2 | FNGS | BMF |
| 1 | CARGILL KENYA LTD | 11.05 | 13,760 | 680 | 8.840 | 4,160 | 80 | | | | | |
| 2 | GLOBAL TEA & COMMODITIES KENYA LTD. | 10.04 | 12,500 | 1,040 | 6,880 | 2,600 | 1,600 | | | 300 | 80 | |
| 3 | JAMES FINLAY MOMBASA LIMITED | 8.98 | 11,180 | 160 | 4,080 | 4,500 | 200 | 20 | 340 | 100 | 1,760 | 20 |
| 4 | LAB INTERNATIONAL KENYA LTD | 7.04 | 8,760 | 280 | 2,560 | 4,060 | 1,320 | 20 | 260 | 80 | 200 | 20 |
| 5 | COFFTEA AGENCIES LTD | 5.72 | 7,120 | 3,040 | 1,240 | 160 | ., | | 100 | | 2,200 | 380 |
| 6 | SSOE (KENYA) LIMITED | 4.06 | 5,060 | 1,760 | 600 | 520 | 240 | 560 | 160 | 320 | 200 | 700 |
| 7 | MOMBASA COFFEE LTD | 3.57 | 4,440 | 80 | 960 | 2,140 | 1,080 | 180 | | | | |
| 8 | M J. CLARKE LTD | 3.39 | 4,216 | | 400 | 2,420 | 280 | | 460 | | 656 | |
| 9 | CHAITRADING COMPANY LTD | 3.37 | 4,200 | 1,320 | 2,880 | | | | | | | |
| 10 | VAN REES KENYA LIMITED | 2.21 | 2,755 | 480 | 840 | 540 | 120 | 100 | 240 | | 435 | |
| 11 | DEVCHAND KESHAVJI (K) LTD | 1.53 | 1,900 | | 1,900 | | | | | | | |
| 12 | ABBAS TRADERS LTD | 1.48 | 1,840 | 80 | 380 | 760 | 160 | 200 | 180 | 80 | | |
| 13 | GOLD CROWN FOODS (EPZ) LTD | 1.37 | 1,700 | 320 | | 400 | 40 | 80 | 60 | 260 | 380 | 160 |
| 14 | RANFER TEAS KENYA LTD | 1.30 | 1,621 | 320 | 201 | 680 | 240 | | | 60 | 120 | |
| 15 | CHA MU SUPPLIES LIMITED | 1.25 | 1,560 | 680 | | 140 | 80 | 260 | 120 | 260 | 20 | |
| 16 | STANSAND (A) LTD | 0.93 | 1,160 | 160 | 480 | 160 | | | 280 | | 80 | |
| 17 | SHAKAB EXPORT & IMPORT CO. LTD | 0.88 | 1,100 | 40 | 800 | 100 | 40 | 20 | 40 | 60 | | |
| 18 | SUMMER LINER CO. LTD | 0.85 | 1,060 | 120 | 40 | | | 160 | 40 | 40 | 140 | 520 |
| 19 | EMPIRE KENYA (EPZ) LTD | 0.74 | 920 | 440 | | 360 | 40 | | | 20 | 60 | |
| 20 | AL KHALIFA ENTERPRISES LTD | 0.66 | 820 | | | | | | 20 | | | 800 |
| 21 | LINDOP & COMPANY (KENYA) LTD | 0.63 | 780 | | 300 | 240 | 20 | | | 220 | | |
| 22 | AFRO TEAS LTD | 0.59 | 740 | | | | | | | | | 740 |
| 23 | ALIBHAI RAMJI (MSA) LTD | 0.58 | 720 | | 360 | 40 | 200 | | | 120 | | |
| 24 | IMPERIAL TEAS (EPZ) LTD | 0.56 | 700 | 40 | 120 | 240 | 80 | | | 220 | | |
| 25 | TROPICAL CROPS & COMMODITIES | 0.34 | 420 | 80 | 40 | | | 100 | | 20 | 100 | 80 |
| 26 | SARDIA INTERNATIONAL CO. LTD | 0.32 | 400 | | 200 | 200 | | | | | | |
| 27 | MAYMUN ENTERPRISES | 0.27 | 340 | | | | | 40 | | | 180 | 120 |
| 28 | AL EMIR LIMITED | 0.26 | 320 | 120 | 160 | | | | | 40 | | |
| 29 | INDO-AFRICAN TEA CO. (K) LTD. | 0.22 | 280 | 160 | 120 | | | | | | | |
| 30 | TRANS-ATLANTIC TRADING Co. LTD | 0.21 | 260 | | 80 | 80 | 80 | | 20 | | | |
| 31 | TUSHA TEA LTD | 0.21 | 260 | | 80 | 80 | | | | | 100 | |
| 32 | LULA TRADING COMPANY | 0.19 | 240 | 40 | | | | 40 | | | 00 | 240 |
| 33 | KIRINDO TRA DERS LIMITED | 0.18 | 220 | 40 | | | | 40 | | | 20 | 120 |
| 34 | AIMCO ENTERPRISES LTD | 0.16 | 200 | | 40 | | | | 00 | | 200 | 00 |
| 35 36 | LUTEX LIMITED TEAVANA TEA STORE LTD | 0.16 0.10 | 200 120 | | 40 | | | | 60 | | 40 | 60 120 |
| 37 | CRYSTAL LINKS LIMITED | 0.10 | 100 | | | | | 60 | | 20 | 20 | 120 |
| 38 | GOKAL TRADING KENYA LTD | 0.06 | 80 | | 80 | | | 60 | | 20 | 20 | |
| 39 | MCLEOD RUSSEL A FRICA LIMITED | 0.06 | 80 | 80 | 00 | | | | | | | |
| 40 | RIOTANA TRADING LIMITED | 0.06 | 80 | 40 | | | | 20 | 20 | | | |
| 41 | CAPITAL TEA TRADERS | 0.05 | 60 | 40 | | | | 20 | 20 | | | 60 |
| 42 | GREEN LEAF TRADING CO. LTD | 0.05 | 60 | | | | | | | | | 60 |
| 43 | TRUST TEA TRADERS EAST AFRICA LTD | 0.05 | 60 | 40 | | | | | 20 | | | 00 |
| 44 | DRINCO INTERNATIONAL LIMITED | 0.03 | 40 | 40 | | 40 | | | 20 | | | |
| 45 | MAISHA COMMODITIES | 0.03 | 40 | | | 70 | | | 20 | | 20 | |
| 46 | SALIM MERCHANDISE COMPANY LTD | 0.03 | 40 | | | | | | 20 | 40 | 20 | |
| | FIRST CUP COFFEE LTD | 0.03 | 20 | | | | | | 20 | 40 | | |
| 77 | THOTOGRACITEE ETD | 0.02 | 20 | | | | | | 20 | | | |
| Tota | al Sold | 75.92 | 94,532 | 11,600 | 34,661 | 24,620 | 5,900 | 1,840 | 2,460 | 2,260 | 7,011 | 4,180 |
| | ndraw n | 0.05 | 60 | , | , | , | 40 | ., | _, | 20 | ., | 1,100 |
| Uns | | 24.02 | 29,905 | 8,320 | 7,860 | 7,285 | 3,280 | 500 | 380 | 500 | 1,740 | 40 |
| | Jnsold | | ., | 42 | 18 | 23 | 36 | 21 | 13 | 18 | 20 | 1 |
| | and Total | 100.00 | 124,497 | 19,920 | 42,521 | 31,905 | 9,220 | 2,340 | 2,840 | 2,780 | 8,751 | 4,220 |
| | | | | | • | - | | | • | • | • | |
| | Sale 37/21 | 73.78% | 89,879 | 8,780 | 33,160 | 24,600 | 6,060 | 1,979 | 2,860 | 2,160 | 6,300 | 3,980 |
| | Sale 36/21 | 69.19% | 88,960 | 11,780 | 31,800 | 21,800 | 4,560 | 1,360 | 3,260 | 2,800 | 7,280 | 4,320 |
| | Sale 35/21 | 72.76% | 96,504 | 12,219 | 32,300 | 25,960 | 7,545 | 2,500 | 2,800 | 2,140 | 6,260 | 4,780 |
| | Sale 34/21 | 67.60% | 87,895 | 11,960 | 29,735 | 22,220 | 6,280 | 2,160 | 2,740 | 2,160 | 6,200 | 4,440 |
| | Sale 33/21 | 67.12% | 91,540 | 13,100 | 29,280 | 21,340 | 5,840 | 2,680 | 2,900 | 2,920 | 8,040 | 5,440 |
| | Sale 31/21 | 77.35% | 105,467 | 15,420 | 56,020 | 38,100 | 9,360 | 2,760 | 3,560 | 2,960 | 7,740 | 5,420 |
| 1 | July 21/21 | | 100,707 | 10,720 | 50,020 | 50,100 | 2,300 | 2,700 | 3,300 | 2,500 | ,,, +0 | ٠,٠٤٠ |

Other Tea Auction Centres

Jakarta: at Sale 37 held on the 15th September 2021. Quantity offered consisted of 6,020 psacks orthodox and 1,440 psacks CTC teas. There was good general widespread demand with only few lots remaining unsold. Prices realised were fully firm to 5 usc higher. The lower end of the market saw keen competition.

olombo: at Sale 36 held on 14th and 15th September, 2021, The 0.84Mkg of Ex Estate teas on offer met with improved demand. Select best Western High Grown BOPs gained following quality, the below best types too were dearer, the plainer sorts were mostly firm. Select best Western High Grown BOPFs too were dearer by Rs.30/- to Rs.40/-, the below best sorts and plainer varieties gained following quality and there was more demand for teas with good colour and strength. Nuw ara Eliva BOPs continue to sell well, however the BOPFs were irregular. The limited selection of seasonal Uva BOPs were tending irregular, the BOPFs too followed a similar trend with a number of invoices remaining unsold. Coloury BOPs were generally firmw hilst, the BOPFs were selectively dearer following special inquiry. Udapussellaw a BOPs were firm to a little dearer at times with some invoices remaining unsold due to lack of bids, the BOPFs were irregularly lower following quality. The Low Grown CTC BP1s were tending dearer, the High and Medium sorts were mostly firm. Low Grown PF1s commenced firm and appreciated as the sale progressed, the High and Medium sorts too were firm to a little dearer at times. The 2.7 Mkg of Low Grown teas which were on offer met with good demand. Select best OP1s shed few rupees, best and below best OP1s maintained last levels. BOP1s attracted fair interest. Select best OPAs were firm. others were irregularly lower. Well-made Bold Pekoes were firm to irregularly lower, mixed varieties were firm. Well-made Shotty Pekoe1s gained a few rupees, others were lower. In the Small Leaf segment, select best BOP.SP/BOPF.SP and BOPFs met with fair demand. Select best BOPs were firm on last. Select best and best FBOPs were firm, others attracted fair interest. Select best FBOPF1s maintained last levels, best and below best varieties appreciated a few rupees. FBOPFs met with good demand. Best Premium Flow ery teas met with good demand, others appreciated following quality. Turkey, Russia, Iran and the C.I.S. countries lent fair support. Libya and Iraq were active.

Auction Offerings

| | Week 37 | Week 38 | Week 39 | Week 40 |
|------------|---------|---------|---------|----------|
| Centre | 13-Sep | 20-Sep | 27-Sep | 05-Oct |
| Mombasa | 121,938 | 123,737 | 125,879 | 127,099 |
| Limbe | 3,540 | 5,800 | 6,420 | |
| Colombo | 6.4 | 6.2 | 5.9 | 6.8m/kgs |
| Jakarta | 7,760 | 7,940 | 7,760 | |
| Calcutta | 184,080 | 188,396 | 196,837 | |
| Guwahati | 156,241 | 187,881 | 174,430 | |
| Chittagong | 56,058 | 61,573 | 59,499 | |
| Total | 289,479 | 325,358 | 314,489 | 127,099 |

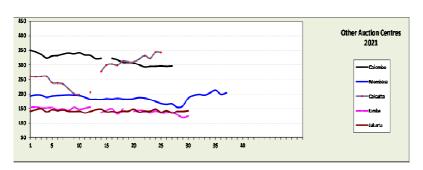
hittagong: at Sale 18 held on 13th September, 2021, CTC LEAF: 45,626 packages of Current Season teas on offer met with a fairly good demand. BROKENS: Well made good liquoring Brokens met with a fairly good market and were generally firm. Their Medium varieties were also a good market and tended dearer. Plain and BLF teas met with an improved market and withdrawals were less. FANNINGS: Good liquoring Fannings were in good demand and were a slightly dearer market. Medium varieties were again a little dearer following competition. Plain and BLF teas met with an improved market with less withdrawals, CTC DUST: 10.392 packages of Current Season and 30 packages of Old Season teas on offer met with a good demand. Select few bright liquoring Dusts met with good competition and advanced by Tk.8/- to Tk.10/-. The remainder sold around last levels. Medium varieties were fully firm to slightly dearer closely following quality. Plain and BLFs were easier market particularly latter which witnessed more withdrawals. Blenders were the mainstay of the market whilst Loose tea buyers lent a little more support particularly for CD grade. COMMENTS: Demand was a little more widespread this week with more spontaneous bids emanating from both the Blenders and the Loose tea buyers particularly for the bright liquoring sorts. As a result, more teas were sold this week compared to last. Dusts sold well.

cochin: at Sale 36 held on 8th September, 2021. CTC Leaf: Fair demand. Good, medium, and popular varieties easier; plainer sorts easier 1-2c. Buying pattern: Upcountry buyers lent fair support. Exporters operated on bolder grades. ORTHODOX Leaf: Fair demand. Select best Nilgiris selling at easier rates. Better made medium whole

leaf and primary brokens firm and at times easier. Secondaries easier. Buying pattern: CIS operating with support from ME and internal. Major Blender and Tunis subdued. Dust: Fair demand. Liquoring varieties tending lower 1-2c and sometimes more. Mediums and plainers firm. Buying pattern: Packeters are the main stay of the market. Local bazaar selective. HUL and exporters active.

■ alcutta: Sale 37 held on 14th, 15th and 17th September, 2021. CTC Leaf: There was good demand. Select best Assams were around last levels. Other good Assams were barely steady and easier. Brownish sorts were easier. Well-made liquoring sorts in the medium Assam categories were irregular around last levels. Dooars in general were around last levels, including plainer and BLF categories which were around last levels. Dust: There was good demand at irregularly easier levels for most categories. Ws Hindustan Unilever was active in both markets especially on the better liquoring Assams. Ws Tata Global Beverages was active on a wide ranges of teas in both offerings. Western India segments were active on brighter liquoring Assams. Regional packeteers showed some interest on clean, well-made varieties. Local buyers were active on the Dooars. ORTHODOX: There was good demand. Whole leaf grades were around last levels; brokens and fannings were barely steady to irregularly easier. Exporters were the mainstav.

Guwahati: at Sale 37 held on 15th September, 2021, CTC: The CTC leaf sale generally witnessed good demand at around last levels. Browner/fibrous teas however continued to be discounted. Improved BLF teas appreciated in value. Buying pattern: Major blenders lent fair support. There was improved export enquiry on bolder brokens and fannings. Western India buyers were active and there was fair support forthcoming from other upcountry destinations as well. DUST: Demand was good for the good, best and better medium Assams at around last levels. Demand was fair for the remainder at steady to easier rates. Browner/fibrous/plainer dusts witnessed some withdrawals. Buying pattern: Major Blenders lent good support. There was some export enquiry. There was fair support coming from upcountry destinations.



News Articles of Interest



Tuesday, 21 September 2021

Venture Into Specialty Tea, Kenyans Asked

As a number of tea factories in the country embark in manufacturing various types of specialty tea, only a handful of Kenyans consume the new tea varieties. A tea specialist, Ms. Elizabeth Njeri, has observed that only about one (1) per cent of Kenyans take specialty tea despite many benefits associated with the tea varieties. Most of the specialty tea produced in the country, Njeri told KNA, is being exported to countries, especially those from the Far East. She observed that some specialty tea varieties are associated with medicinal values thus the need for Kenyans to embrace taking of the new tea products. Njeri who is the Operations Manager at Cottage Tea Factory, located in Gatura, Murang'a County, which majors in processing of specialty tea, observed that citizens of some countries such as China have fully embraced taking of specialty tea and Kenyans can as well borrow a leaf. In Kenya, she added some factories have been processing varieties of specialty tea including purple, green and yellow tea, but unfortunately there is no domestic market for the products. "Specialty tea has several benefits and it's high time for Kenyans to embrace taking these tea varieties. We grew up drinking tea with milk but when tea is taken without milk it has more benefits," added Njeri. The Cottage Tea Factory, she noted, has been processing purple, green and yellow tea which is exported to foreign countries. "Our factory mostly majors in producing specialty tea, especially purple tea. We have engaged a number of local farmers which grow and supply purple tea to our factory," she said. "When Covid -19 hit the country last year, our factory came to a halt as we were unable to export tea which negatively impacted on farmers who supply tea to us," Njeri noted. She argued that, if a big number of Kenyans consume specialty tea, the sector can offer employment to many people saving returns from specialty tea are quite more compared to black tea. Specialty tea is taken without milk and sugar so as to enable consumers to get the medicinal values from the "Chinese usually drink green tea without milk and sugar. Green tea is associated with many health benefits and here in Kenya we can also embrace the habit of drinking green, purple and also yellow tea," she further said. The tea specialist argued that purple tea, which a section of farmers in some parts of the country have started to grow, has more benefits than green "Purple tea contains an anthocyanin chemical which has many medicinal properties and is particularly known to be beneficial against cardiovascular diseases. "The anti-oxidants which are found in purple tea are known to provide anti-cancer benefits, improve vision and aid in cholesterol and blood sugar metabolism," said Njeri. She further noted that purple tea variety is a rare tea grown in the Mount Kenya region and is derived from the crossbreed variety of the common tea leaf. "This new variety of the classic tea plant was only recently developed and is exclusive to Kenya," she added. Njeri observed that her factory with The Tea Board of Kenya have embarked to promote tea tourism where they educate Kenyars and foreigners about specialty tea. She said they have been taking visitors to farmers growing purple tea and also educating them the benefits of specialty tea.

Source:https://www.kenyanews.go.ke/venture-intospecialty-tea-kenyans-asked/

Tuesday, 21 September 2021 Indians seek cap on 'cheap' Kenyan tea imports amid glut

Indian tea producers and exporters want their government to limit shipments of low priced Kenyan tea into the Asian country to stem glut that has hit farmers. The Kolkata based Indian Association (ITA) whose members represent over 60 percent of India's total tea production Monday urged the Indian Prime Minister Narendra Modi's administration to introduce a minimal import value for teas coming from Kenya. India is among the world's largest producer of black tea alongside China. But compared to Kenya, India's tea export growth in global markets has been slow trailing Kenya. Kenya has especially been giving a tough competition to India's black tea exporters by offloading the commodity at a much cheaper price since its production has gone up significantly. The association said Kenyan tea imported into India was selling at \$1.7 (Sh187) per kilo compared with India's \$2.5 (Sh275) for the same quantity. It claimed while the imported teas from Kenya are meant for re-exports, a significant portion are being mixed with Indian teas and circulated in the domestic market at cheaper rates, undercutting Indian producers. "We have to find out the real reason behind the import of such low-priced and substandard tea. is a pity that a giant and renowned tea producer like India is buying the morning cuppa from countries like Kenya (6.9 million kilos in 2020)," ITA secretary Sujit Patra, was quoted saying in local Indian press. The Business Daily could not immediately reach Kenyan Agriculture min istry officials for comment on the clamour for restrictions. The move to put quotas on Kenyan tea, if effected, would deal a blow to the Kenyan tea farmers at a time the President Uhuru Kenyatta administration has been courting countries like India to grow and diversify Kenya's export markets for tea amid production glut. According to the Kenyan Tea Directorate, Kenya exported 2.8 million kilos of the green leaf between January and June this year to India up from 1.5 million kilos in the same period last year accounting for an 87 percent rise.

Source https://www.businessdailyafrica.com/bd/economy/indians-seek-cap-cheap-kenyan-tea-imports-amid-glut-3557210



Tuesday, 21 September 2021 Sh20b to be split by growers as tea farmers stare at low bonus

Tea farmers across the country are staring at one of the lowest bonuses to have ever been paid in recent years. According to Kenya Tea Development Agency chairman David Ichoho, only Sh20 billion will be available for distribution as a second payment to over 600,000 farmers who deliver their produce to 69 factories managed by KTDA. Factories directors are expected to meet next week to figure out how to share the money earned by farmers as an end of the year pay popularly known as bonus. "The payment rate margin will be the same or slightly lower than what received last bonus. However, we are optimistic that next year's pay will be more following the introduction of reserve price in July this year," the chairman said. Sales volumes also played an important role in determining bonuses, with almost three quarters of all the tea being sold through the Mombasa auction and only a quarter through direct sales. Quality of tea by individual factories, prices at the auction and how the factories have managed their operations, the chairman noted, also help determine bonuses. "Last year the government came up with a recommendation that all the tea has to be sold through the auction and has since introduced a reserve price," Ichoho explained. He said farmers will only be able to benefit from the reserve prices during the final pay for the year 2021. "For instance, if the cost of processing green tea leaves is higher due to cost of power or ongoing projects, then the amount payable as final pay is bound to go down," Ichoho observed. KTDA managed factories are facing challenges such as high costs of energy and labour. The depressed earnings were further hit by an increase in monthly or first payments to farmers which has increased within the year to Sh21 from Sh16 as the sub-sector underwent a forceful reform pushed by the government. In 2019/20 out of the Sh69.77 billion revenue, farmers received Sh46.45 billion being the sum total of Sh17.69 billion in initial monthly payment and Sh28.76 billion as second and final payment. The payout represented an average return of 67 per cent of the total tea revenue, with farmers receiving an average of Sh41.27 per kilo of green leaf delivered

Source:https://www.standardmedia.co.ke/central/article/2001424057/sh20b-to-be-split-by-growers-as-tea-farmers-stare-at-low-bonus

Regional Weather Conditions and World Crop

enya: Murang'a: The rainfall recorded was 9.5mm in 1 wet day. The highest and lowest temperatures were 27°c & 12°c respectively. Crop intake averaged 83 tonnes /day on a 6 day plucking cycle. The weather condition was rainy and sunny.

Nyeri: The week was sunny. The rainfall recorded through the week was 4.1 mm in 1 wet days. The highest and lowest temperatures were 23°c & 12°c respectively. Crop intake was at an average of 44 tonnes/day on a 6 day plucking cycle.

Meru: The week was sunny with the exception of Monday and Tuesday which were cloudy and cold. No rainfall activity was recorded throughout the week.

The highest and lowest temperatures were 26°c & 12°c respectively. Crop intake averaged 36 tonnes/day on a six day plucking cycle.

Sotik: The week was cold and cloudy accompanied with some showers. We received 30.4mm of rainfall spread in five wet days.

The highest and lowest temperatures were 25°c & 12°c respectively. Factory utilization remained as at last week's levels.

Kericho: The **week** under review had partly sunny intervals in the mornings followed by cloudy and rainy afternoons. A total of 113.5 mm of rainfall was recorded with some estates recording hail storms. Average temperatures were highs of 21° Celsius and lows of 10° Celsius. Crop intake went up by 3% compared to the previous week's levels.

Crop on offer is expected to maintain



The trouble with weather forecasting is that it is right too often for us to ignore it and wrong too often for us to rely on it.

current levels.

ganda: there was some rainfall activity in most tea growing areas. Fort Portal area recieved 36mm (115mm), Hoima received 40 mm (31mm). Bushenyi recieved 47mm (44mm). Kibale received 6mm(69mm) of rainfall. Average temperatures were highs of 28° Celsius and lows of 16° Celsius. Crop volumes are slightly improved.

Weather forecast for 15th September to 22th September 2021

Headline: Heavy to very heavy rainfall is expected in areas of western and eastern Oromia including southern Benishangul Gumuz in Ethiopia; Elegeyo Marakwet, Baringo, Uasin Gishu, Nakuru, and Narok counties in western Kenya; northern district of Uganda including Gulu, Lamwo, Amuru; and parts of Upper Nile state in South Sudan.

Authorities and the public in these areas are advised to take appropriate measures to protect lives and livelihoods.

Heavy to very heavy rainfall (top 10-5% on record) is expected in eastern regions of Oromia in Ethiopia, parts of western Kenya, northern Uganda, and eastern South Sudan. Total rainfall above 100 mm is expected in these regions.

Moderate rainfall between 50 - 100 mm is expected in southern Sudan, South Sudan, Uganda, parts of central and westem Kenya, north-eastern Somalia, and parts of western and southern Ethiopia.

Light rainfall of less than 30 mm is expected over southern Sudan, westem Eritrea, northern and southem Ethiopia, much of Somalia, Rwanda, Burundi, the Lake Victoria Basin regions of Uganda, Tanzania, and coastal Kenya and Tanzania.

Dry conditions are expected in central and northern Sudan, the Afar region of Ethiopia, coastal Eritrea, eastem and northem Kenya, and central and southern Tanzania.

Crop Production Kenya: The crop production continues to rise steadily with the steady rise in rainfall. The short rains seem to have come early and we expect to see the crop building up early.

The cold season that started in earnest in early June has started to ease up thus encouraging crop productivity.

Uganda: Crop volumes are improved. This past week there was some rainfall activity recorded in all the tea growing areas. This has tended to increase slightly the crop volumes.

Malawi: Crop intake is fairly low.

| | World Production from Main Producing Countries over the Past Twelve Months | | | | | | | | | Production over calendar years | | | | | | |
|-------------|--|-------|-------|-------|-------|-------|-------|-------|-------|--------------------------------|-------|-------|---------|----------|---------|---------|
| | Jan | Feb | Mar | Apr | May | Jun | Jul | Aug | Sep | Oct | Nov | Dec | Total | +/- | | |
| | | | | | | | | | | | | | | Variance | 2020 | 2019 |
| Bangladesh | 0.3 | 1.2 | 1.7 | 3.9 | 6.3 | 13.5 | 12.6 | 11.3 | 12.1 | 13.4 | 10.5 | 7.0 | 38.3 | 1.9 | 90.7 | 94.6 |
| North India | - | 2.2 | 46.9 | 51.4 | 77.4 | 143.6 | 157.2 | 142.9 | 163.8 | 155.6 | 127.6 | 53.4 | 478.7 | 88.6 | 1,033.4 | 1,170.6 |
| South India | 16.1 | 15.3 | 19.6 | 22.0 | 24.4 | 25.9 | 21.8 | 16.8 | 24.1 | 20.2 | 21.4 | 18.1 | 145.1 | 26.3 | 219.4 | 218.7 |
| Sri Lanka | 23.1 | 22.3 | 28.4 | 29.6 | 30.4 | 25.9 | 26.2 | 22.4 | 21.9 | 23.4 | 24.8 | 28.5 | 185.9 | 31.1 | 275.9 | 298.1 |
| Kenya | 48.9 | 43.3 | 48.7 | 44.3 | 45.3 | 43.5 | 36.6 | 38.5 | 43.4 | 48.3 | 47.7 | 54.4 | 274.0 | (27.7) | 570.6 | 459.0 |
| Uganda | 6.1 | 4.5 | 6.4 | 6.9 | 7.0 | 6.5 | 5.5 | 4.5 | 6.0 | 7.6 | 6.6 | 6.7 | 10.6 | (1.4) | 28.3 | 59.7 |
| Tanzania | 2.8 | 3.3 | 3.3 | 2.9 | 2.5 | 1.9 | 1.2 | 0.8 | 1.7 | 2.7 | 2.5 | 2.2 | 16.7 | (0.8) | 28.6 | 33.9 |
| Rwanda | 3.2 | 3.0 | 3.4 | 3.3 | 3.7 | 3.3 | 2.1 | 1.6 | 1.7 | 2.5 | 3.3 | 3.5 | 22.0 | 1.4 | 33.2 | 32.2 |
| Malawi | 7.0 | 7.2 | 8.0 | 6.4 | 3.8 | 2.1 | 1.8 | 2.1 | 2.8 | 2.1 | 1.4 | 5.3 | 38.4 | 4.8 | 45.2 | 48.3 |
| Total | 107.5 | 101.1 | 160.0 | 163.8 | 193.8 | 259.7 | 221.7 | 2.1 | 237.5 | 4.6 | 245.8 | 179.1 | 1,209.7 | 124.2 | 2,325.3 | 2.415.1 |
| Variance | (4.6) | (0.2) | 34.0 | 39.6 | 5.1 | 30.4 | 19.0 | 0.8 | 0.0 | 0.0 | 0.0 | 0.0 | 124.1 | 124.2 | 2,323.3 | 2,410.1 |

Mombasa Auction—Weekly Sale Average Prices (All teas) 2021

| | | | | Year : 2021 | Year : 2021 | Year : 2020 | Year : 2019 |
|--------------|------------------------|--------------------------|-----------------------|-------------------------|------------------------------------|---------------------------|-------------------------|
| Sale Nos. | Sale Date | Kilos sold Weekly | Kilos Sold monthly | Av.Price US\$ weekly | Av. Price US\$ monthly | Av. Price US\$ monthly | Av. Price US monthly |
| 1 | 05-Jan-21 | 9,791,304 | montany | 1.93 | monuny | montany | monding |
| 2 | 12-Jan-21 | 10,195,498 | | 1.97 | | | |
| 3 | 19-Jan-21 | 9,094,727 | | 1.96 | | | |
| 4 | 26-Jan-21 | 11,713,721 | 40,795,250 | 1.89 | 1.94 | 2.17 | 2. |
| 5 | 02-Feb-21 | 12,192,341 | 40,793,230 | 1.93 | 1.54 | 2.17 | |
| 6 | 09-Feb-21 | 12,945,087 | | 1.95 | | | |
| 7 | 16-Feb-21 | 13,051,731 | | 1.96 | | | |
| 8 | 23-Feb-21 | 11,798,728 | 49,987,885 | 1.97 | 1.95 | 2.03 | 2 |
| 10 | 02-Mar-21 09-Mar-24 | 11,205,377 11,015,249 | | 2.06 1.95 | | | |
| 11 | 16-Mar-21 | 11,259,688 | | 1.89 | | | |
| 12 | 23-Mar-21 | 11,064,181 | | 1.88 | | | |
| 13 | 30-Mar-21 | 11,146,680 | 55,691,175 | 1.82 | 1.92 | 1.92 | 2 |
| mths] | | | | | \$1.94 | \$2.03 | \$2.04 |
| otals: | | 44 400 774 | | | 146,474,310 Kgs | 148,359,082 Kgs | 134,129,903 H |
| 14 | 06-Apr-21 13-Apr-21 | 11,106,771 | | 1.82 1.83 | | | |
| 16 | 20-Apr-21 | 11,178,057 | | 1.82 | | | |
| 17 | 27-Apr-21 | 10,852,098 | | 1.85 | | | |
| | | 7751.88530.75540.000.001 | 44,658,919 | | 1.83 | 2.05 | 2 |
| | | | | | | | |
| 18 | 04-May-21 | 10,912,164 | | 1.82 | | | |
| 19 | 11-May-21 18-May-21 | 11,006,663 11,474,571 | | 1.80 1.84 | | | |
| 21 | 25-May-21 | 12,002,714 | 45,396,112 | 1.88 | 1.84 | 1.89 | 2. |
| 22 | 02-Jun-21 | 11,407,495 | | 1.86 | | -100 | |
| 23 | 08-Jun-21 | 10,959,073 | | 1.81 | | | |
| 24 | 15-Jun-21 | 10,896,353 | | 1.74 | | | |
| 25 26 | 22-Jun-21 29-Jun-21 | 10,985,869 11,910,098 | 56,158,888 | 1.67 1.64 | 1.74 | 1.79 | 1 |
| C mathe | Lo Guil Li | 77,010,000 | 00,100,000 | 1.54 | \$1.87 | \$1.97 | \$2.04 |
| otals: | (external reserve | | | 2.00 | 292,688.228 Kgs | 290,761,896 Kgs | 238,404,735 K |
| 27 | 06-Jul-21 | 11,667,927 | | 1.66 | | | |
| 28 | 13-Jul-21 21-Jul-21 | 6,546,887 6,838,592 | | 1.54 | | | l |
| 30 | 27-Jul-21 | 9,347,891 | | 1.59 1.86 | | | |
| | | | 34,401,296 | | 1.68 | 1.76 | 1 |
| 31 | 03-Aug-21 | 10,430,943 | | 1.95 | | | |
| 32 | 10-Aug-21 | 8,233,542 | | 1.99 | | | |
| 33 34 | 17-Aug-21 24-Aug-21 | 6,455,808 6,471,175 | | 1.96 | 1 | | |
| 35 | 31-Aug-21 | 6,849,419 | 38,440,886 | 2.13 | 2.01 | 1.92 | 1. |
| | | | | | | | |
| 36 | 07-Sep-21 | 6,198,339 | | 1.99 | | | |
| 37 38 | 14-Sep-21 | 6,311,114 | | 2.04 | | | |
| 39 | 21-Sep-21 28-Sep-21 | | 12,509,453 | | 2.02 | 1.94 | 2 |
| 9 mths 7 | Lo oop Li | | 12,000,100 | | | \$1.94 | \$2.00 |
| Totals: | | | | | | 406,720,334 Kgs | 344,324,012 K |
| 40 | | | | | | | |
| 40 41 | | | | | 1 | | l |
| 42 | | | | | | | |
| 43 | | | - 8 | | 1 | 1.90 | 2 |
| 44 | | | | | | | |
| 45 | | | | | | | |
| 47 | | | | | | | |
| 48 | | | - | | | 1.90 | 2 |
| | | | | | | | |
| 49 50 | | | | | 1 | | |
| 51 | | | | | | | |
| | | | 22 | | | 1.85 | 2 |
| Sale Nos. | 1 to 51 | | | | 1 | 516,802,891 Kgs | 454,012,998 K |
| Year end | Totals: | | | | | \$1.93 | \$2.04 |
| | | | Sum | mary : Sale A | verages by Cou | ntry | |
| | | | Year: | 2021 | | Year: | 2020 |
| | | | Sale Nos: | 1 to 35 | | Sale Nos: | 1 to 35 |
| | Court | | | Av. Prc US\$ | Country: | (8 mo | Av. Prc US |
| | Country: | - | Kilos '000 | | | Kilos '000 | |
| | Kenya | | 289,128 | 1.95 | Kenya | 301,954 | 2. |
| | Uganda | | 49,804 3,559 | 1.16 | Uganda | 46,229 | 1. |
| | Tanzania Rwanda | | 3,559 | 1.00 2.58 | Tanzania Rwanda | 4,473 16,236 | 1. |
| | Burundi | - 1 | 4,712 | 1.97 | Burundi | 5,780 | 2. |
| | Malawi | | | | Malawi | -: | - |
| | Mozambique | | - | | Mozambique | 236 | 0. |
| | D R Congo | | - | | D R Congo | | - |
| | Madagascar | | 98 | 1.01 | Madagascar | - | - |
| | Ethiopia | -1 - | 132 | 1.36 | Ethiopia | 671 275 570 | |
| | lot | al: | 365,530 | 1.86 | 73. | 375,579 | 1.9 |
| | | | | | | | |
| | | | | | Year 2019 : 12M | 454,013 | 2 |
| | | | | | Year 2018 : 12M | 458,361 | 2. |
| | | | | | Year 2017 : 12M | 397,646 407,989 | 2 |
| | | | | | Year 2016 : 12M | | 2. |
| | | | | | | | |
| | | | | | Year 2015 : 12M Year 2014 : 12M | 358,639 390,246 | 2. |
| | | | | | Year 2015 : 12M Year 2014 : 12M | 390,246 | 2. |